

The Simple Solution



Product Catalog





Comfort Pro New

- Superior Arch Support
- Padded Heel Cutout
- Trim Lines for Perfect Fit

Enhance your shoes with Comfort Pro insoles, which offer superior arch support and high-rebound cushioning. These insoles reduce foot stress and strain by redistributing forces and can be trimmed to fit your shoe size perfectly.



Comfort Pro High Arch New

- High Arch Support
- Padded Heel Cutout
- Trim Lines for Perfect Fit

Enhance your shoes with Comfort Pro High Arch insoles, which offer superior arch support and high-rebound cushioning. These insoles reduce foot stress and strain by redistributing forces and can be trimmed to fit your shoe size perfectly.

Available Sizing for: Comfort Pro									
Sizes	X Small	Small	Medium	Large	X Large				
Mens	4-5.5	6-7.5	8-9.5	10-11.5	12-13.5				
Womens	5.5-7	7.5-9	9.5-11	11.5-13	13.5 +				





PREMIUM PACKAGING Display and dispense your orthotics in professional, attractive packaging.



Cloud Walker

- For Long Days on Your Feet
- Soft, High Rebound Materials
- Never Flattens Out

Made from high rebound bilaminate urethane and poron padding to create a soft orthotic that never flattens out. Extremely accommodative and provides maximum shock absorption. Ideal for people walking or standing for long periods. Great for patients with ulcers or sensitive feet.



Cloud Lite New



- Thinner Than Standard Cloud Walker
- Soft, High Rebound Materials
- Never Flattens Out

The new low-profile design of the Cloud Lite significantly decreases bulk in the shoe and provides long lasting and effective comfort.



Diabetic Insole

- Bi-Laminate Top Cover
- Multi Durometer
- Compliant with Medicare Shoe Program

The Diabetic Insole is designed for compliance with the Medicare Diabetic Shoe Program. The bi-laminate provides accommodative support throughout the entire insole.

Medicare HCPCS Code: A5500

Available Sizing for: Cloud Walker & Diabetic Insole									
Sizes	X Small	Small	Medium	Large	X Large	XX Large			
Mens	4-5	6-7	8-9	10-11	12-13	14-15			
Womens	5-7	8-9	10-11	12-13	14-15				

Summit Pro



Summit Pro

- Best All-Around Device for Everyday Use
- Looks & Feels like a Custom Orthotic
- Anti-Microbial MicroSilver™ Top Cover

The Summit Pro has an anti-microbial MicroSilver™ top cover, 1/8" high-rebound EVA padding, and added padding in the heel. This insole provides semi-rigid support and is extrinsically posted 3 degrees varus with a 12mm heel cup to control pronation. This insole is designed to look and feel like a custom orthotic.

Variation Options: 3/4 Length | Non-Posted



Summit Pro Premium

- Marine Grade Black Vinyl Top
- Increased Durability
- Decreased Friction

The Summit Pro Premium has a marine grade vinyl top cover, 1/8" high-rebound EVA padding, and added padding in the heel. This insole provides semi-rigid support and is extrinsically posted 3 degrees varus with a 12mm heel cup to control pronation. This insole is designed to look and feel like a custom orthotic.



CUSTOM PRINTING

We print your logo and/or name at no additional cost for select orders.



Summit Pro XP

- Additional 1/16" Extra Padding
- Anti-Microbial MicroSilver™ Top Cover
- Doesn't Flatten Over Time

The Summit Pro XP has an anti-microbial MicroSilver[™] top cover, 3/16" high-rebound EVA padding, and added padding in the heel. This insole provides semi-rigid support and is extrinsically posted 3 degrees varus with a 12mm heel cup to control pronation. This insole is designed to look and feel like a custom orthotic.

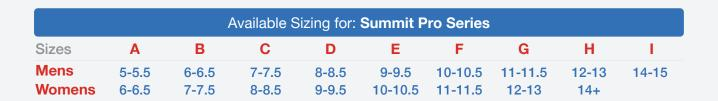
Variation Options: Non Posted



Summit Pro Open

- Bottom Cover Unglued
- Peel & Stick Backing
- Easy to Add Modifications

The Summit Pro Open has an anti-microbial MicroSilver™ top cover, added padding in the heel, and 1/8" high-rebound EVA padding that is unglued allowing for in-office adjustments before dispensing. This insole provides semi-rigid support and is extrinsically posted 3 degrees varus with a 12mm heel cup to control pronation. This insole is designed to look and feel like a custom orthotic.






Heat Moldable

JM 720

- High Arch & Slight Met Raise
- Designed to be Heat Adjusted
- Rigid/Wide Shell

The JM 720 is a shell length, semi-rigid insole with a high arch and a slight met raise. This product is designed to be heat molded, creating a rigid functional device. The 720 should not be dispensed without heat adjustment.



JM 722

- High Arch & Slight Met Raise
- Slim Profile for Dress Shoes
- Rigid Shell

The JM 722 is a narrow, shell length, rigid device with a high arch, slim profile and slight met raise. It can be formed to fit comfortably into dress shoes and even molded into high heels. The 722 should not be dispensed without heat adjustment.



JM 722-M

- Medium Arch & Slight Met Raise
- Slim Profile for Dress Shoes

The JM 722-M is a narrow, shell length, rigid device with a medium arch, slim profile and slight met raise. It can be formed to fit comfortably into any dress shoe including high heels. This product can be dispensed right out of the package as an OTC device, or heat-adjusted to create a semi custom shell.



The Heat Molding Package allows you to mold a shell directly to your patients' feet while protecting from any burns.



JM 724

- Low Profile
- Fits in Most Shoes
- Wide Athletic Shell

The JM 724 is a thin, shell length, semi-rigid device with a 12mm heel cup, and a medium arch. This product can be conveniently dispensed right out of the package as an over-the-counter device, or heat-adjusted to create a semi custom shell.



JM 726

- Heel Posted 3° Varus
- Made to Fit Like a Custom Orthotic
- Low Profile/Low Arch

The JM 726 is a shell length, semi-rigid, low arch height insole. This product is made to fit like a custom orthotic, and can be conveniently dispensed right out of the package. The heel is posted at 3 degrees varus for lateral support.



JM 729

- Shell-Length Rigid Device
- Low Arch & 8mm Heel Cup

The JM 729 is a shell length, semi-rigid, low arch height device with neutral intrinsic posting. They can be dispensed out of the package like an OTC, or heat-adjusted and molded as needed.

Available Sizing for: 720, 722, 722-M, 724, 726, 729									
Sizes	Α	В	C	D	E	F	G	Н	1
Mens	3-4	5-6	6-7	7-8	8-9	9-10	10-11	12-14	15+
Womens	5-6	7-8	8-9	9-10	10-11	11-12	12-13	14+	





Slim Power

- High Rebound Neoprene
- Full Length Bottom Cover
- Additional Heel Cushion
- For High Arches

The Slim Power Insole has an anti-microbial MicroSilver™ top cover and 1/8" high-rebound EVA padding. This insole provides semiflexible support and has a very low profile, allowing it to fit into a wide variety of shoes.

Variation Options: 3/4 Length

Available Sizing for: Slim Power									
Sizes	AA	Α	В	С	D	E	F	G	Н
Mens	4-4.5	5-5.5	6-6.5	7-7.5	8-8.5	9-9.5	10-10.5	11-11.5	12-13
Womens	5-5.5	6-6.5	7-7.5	8-8.5	9-9.5	10-10.5	11-11.5	12-13	14+



Ultra / Ultra MP

- EVA Shell, Nylon Top Cover
- High Medial Flange for Better Arch & Pronation Support
- Ultra MP (Added Met Pad)

An accommodative device that offers good support and cushion. The high medial flange provides arch support, and helps to control pronation. The Ultra MP version includes medium sized Met Pads (MP) built into the device.

Available Sizing for: Ultra & Ultra MP									
Sizes	Α	В	С	D	Е	F	G	Н	T.
Mens	5-5.5	6-6.5	7-7.5	8-8.5	9-9.5	10-10.5	11-11.5	12-13	14-15
Womens	6-6.5	7-7.5	8-8.5	9-9.5	10-10.5	11-11.5	12-13	14+	



Kiddie Tek UCBL

- Offers Excellent Control
- Can be Adjusted with a Heat Gun

The Kiddie Tek UCBL offers excellent control for the pediatric foot. These insoles are intrinsically posted to neutral and provide semi-rigid support. They are available in 10 different sizes and can be adjusted with a heat gun.

Available Sizing for: Kiddie Tek UCBL										
Sizes UK	22	24	26	28	30	32	34	36	38	40
US	5-5.5	7-7.5	8.5	10-10.5	12-12.5	1-1.5	3-3.5	5-5.5	7-7.5	9-9.5



Power Plates

- Support for Everyday Activities
- Reduces Recovery Time
- Enhances Performance

The Power Plate insole is designed to assist propulsion and enhance performance with every step. Made out of our proprietary PRx Graphite™, the power plate is heat moldable and available in multiple rigidities, allowing users to reduce recovery time and provide protection against most foot injuries.

Rigidity Options: Semi Flex | Semi Rigid

Power Plates are Available in Every Half Size

Peel & Stick Accessories



Peel & Stick Posting

- 3° & 5° posting wedges
- 3° & 5° peel & stick strips



Peel & Stick Arch Pad

Arch shaped poron pad



Peel & Stick Heel Lift

• 1/4" heel lift strip



Peel & Stick Soft Top Cover

• 1/8" fabric covered poron



RX Semi-Flex Shell

The Semi-Flexible Performance RX Shell is made from the same material as the heat molded series. These blanks have a 25mm heel cup and are made to resemble graphite. They can be molded over a positive cast or directly to the foot. They are easy to grind and finish.



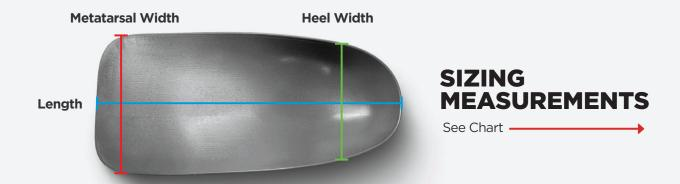
RX Semi-Rigid Shell

The Semi-Rigid Performance RX Shell is made from the same material as the heat molded series. These blanks have a 25mm heel cup and are made to resemble graphite. They can be molded over a positive cast or directly to the foot. They are easy to grind and finish.



RX Rigid Shell

The Rigid Performance RX Shell is made from the same material as the heat molded series. These blanks have a 25mm heel cup and are made to resemble graphite. They can be molded over a positive cast or directly to the foot. They are easy to grind and finish.





PRx Graphite Semi-Rigid Shell

The Semi-Rigid Performance RX Shell is a heat moldable carbon graphite orthotic. These blanks have a 25mm heel cup, and can be molded over a positive cast or directly to the foot. They are also very easy to grind and finish.



PRx Graphite Rigid Shell

The Rigid Performance RX Shell is a heat moldable carbon graphite orthotic. These blanks have a 25mm heel cup, and can be molded over a positive cast or directly to the foot. They are also very easy to grind and finish.



PRx Graphite Ultra-Rigid Shell

The Ultra-Rigid Performance RX Shell is a heat moldable carbon graphite orthotic. These blanks have a 25mm heel cup, and can be molded over a positive cast or directly to the foot. They are also very easy to grind and finish.

Available Sizing for: Performance RX & Graphite Shells										
Sizes	Small	Medium	Large	X-Large	XX-Large	XXX-Large				
Length	173 mm	179 mm	189 mm	200 mm	210 mm	240 mm				
Metatarsal Width	80 mm	85 mm	95 mm	100 mm	102 mm	120 mm				
Heel Width	56 mm	61 mm	66 mm	69 mm	75 mm	82 mm				





914 South 100 East Washington, UT 84780



(435) 288-2001 office@jmorthotics.com



jmorthotics.com





